2017 Fall

Today's date:Mon, 10 Jul 2017Comparable date:Mon, 11 Jul 2016Previous week date:Mon, 03 Jul 2017

This report is only concerned with students enrolled in and courses offering college credit for the current data.

Note: this document is for internal use only.

Quick Enrollment Summary



Days to start of term: 42

Contact

Questions and comments may be directed to the ECC IR department at <u>institutionalresearch@eastcentral.edu</u>, or you may call **Bethany Lohden**, Director of Institutional Research, Assessment and Planning, on 6503.

1. Enrollment

1.1. Total Enrollment

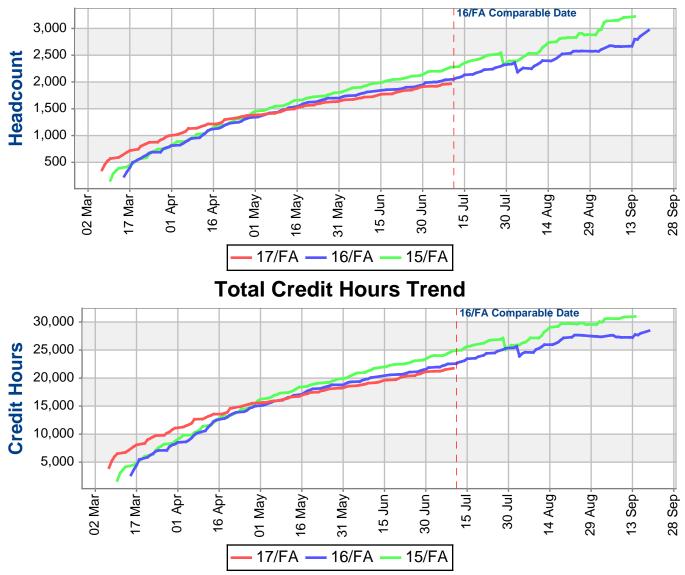
Headcount

	Total		Total
17/FA	1966	17/FA	21736
16/FA	2051	16/FA	22576
+/- DIFF	-85	+/- DIFF	-840
% DIFF	-4.1%	% DIFF	-3.7%
% PW	2.3%	% PW	2.5%

Credits

Q. If there are 100 days to go to the start of term and we have enrolled 950 students how do we determine if we are up or down compared to last year?

A. We look to see how many students we enrolled on the 100th day from the start of the same semester last year. This date will be the comparable date. However, if we started enrolling much earlier this semester than last, and a comparable date cannot be



Total Headcount Trend

1.2. FTE

FTE

	FTE
17/FA	1449
16/FA	1505
+/- DIFF	-56
% DIFF	-3.7%
% PW	2.5%

FTE: (Full-time Equivalency) Calculated by dividing total credit hours by 15.

1.3. Day & Evening

Headcount

	Day	Night	Both		Day	Night	Both	
17/FA	1236	187	543	17/FA	14474	1537	5726	
16/FA	1398	139	514	16/FA	15883	1188	5505	
+/- DIFF	-162	48	29	+/- DIFF	-1410	349	221	
% DIFF	-11.6%	34.5%	5.6%	% DIFF	-8.9%	29.4%	4.0%	
% PW	1.9%	5.1%	2.5%	% PW	2.1%	7.0%	2.3%	

Credits

Day: Student's courses all start between anytime A.M. & 4:59 P.M.

Evening: Student's courses all start between 5:00 P.M & 11:59 P.M.

Both: A combination of day, evening and other classes like arranged ones. Also includes web-based learning.

1.4. Enrollment Status

Headcou	unt		Credits				
	Full Time	Part Time		Full Time	Part Time		
17/FA	1114	852	17/FA	15528	6208		
16/FA	1197	854	16/FA	16174	6402		
+/- DIFF	-83	-2	+/- DIFF	-646	-194		
% DIFF	-6.9%	-0.2%	% DIFF	-4.0%	-3.0%		
% PW	3.1%	1.4%	% PW	3.2%	0.8%		

Full-Time: 12 or more hours; Part-Time: Less than 12 hours

1.5. Paid Status

Headcount

Credits FT Not PT Not FT Not **PT** Not FT Paid PT Paid FT Paid PT Paid Paid Paid Paid Paid 17/FA 714 438 414 17/FA 5548 400 9981 3388 2820 16/FA 718 479 457 397 16/FA 9708 6466 3478 2924 +/- DIFF -4 -19 17 +/- DIFF -918 -90 -104 -79 273 % DIFF -0.6% -16.5% -4.2% 4.3% % DIFF 2.8% -14.2% -2.6% -3.6% % PW 7.2% -3.6% 2.8% 0.0% % PW 7.2% -3.3% 3.7% -2.6%

FT: Full-Time; PT: Part-Time

2. Student Types

2.1. Enrollment by Student Type

Headcount

	-										
	17/FA	16/FA	+/- DIFF	% DIFF	% PW		17/FA	16/FA	+/- DIFF	% DIFF	% PW
Dual Credit*	27	0	27	No data	3.8%	Dual Credit*	116	0	116	No data	7.4%
Dual Tech Credit*	0	0	0	No data	No data	Dual Tech Credit*	0	0	0	No data	No data
First Time	484	586	-102	-17.4%	5.4%	First Time	6326	7167	-841	-11.7%	5.4%
Transfer	78	86	-8	-9.3%	5.4%	Transfer	804	838	-35	-4.1%	3.3%
Continuing	1171	1172	-1	-0.1%	0.3%	Continuing	12721	12763	-42	-0.3%	0.2%
Returning	206	207	-1	-0.5%	5.6%	Returning	1768	1807	-39	-2.1%	8.3%
Total	1966	2051	-85	-4.1%		Total	21735	22575	-840	-3.7%	

Credits

*Due to the constraints of the above table (see note below), please refer to Section 2.3 for a true representation of dual credit and dual tech credit data.

Note each student type is mutally exclusive of all others; e.g, a dual credit will only be counted in the dual credit category even though the student may also be taking a dual tech credit course.

First Time: Students enrolling in classes for the first time at ECC.

Transfer: Students transfering for the first time to ECC.

Continuing: Students who were enrolled in the previous Spring term and who have returned to take classes this term. Returning: Former ECC students who were not enrolled in the previous Spring term, but who have enrolled in classes this term.

2.2. First Time Degree Seeking Students

Headcount

	First Time Degree Seekers
17/FA	418
16/FA	521
+/- DIFF	-103
% DIFF	-19.8%
% PW	4.8%

To be considered a first time degree seeking student a person must meet the following criteria:

1. ECC is the first college they have attended since graduating from high school.

2. Current term is their first at ECC after high school graduation. However if it is the Fall term and the student attended the college in the summer of that year then they are still considered 'first time'.

3. The student is enrolled in a program that will lead to an award of a certificate or a degree.

2.3. Dual Credit

Headcount	:					Credits					
	17/FA	16/FA	+/- DIFF	% DIFF	% PW		17/FA	16/FA	+/- DIFF	% DIFF	% PW
Bourbon	4	0	4	No data	0.0%	Bourbon	18	0	18	No data	0.0%
Union	0	0	0	No data	No data	Union	0	0	0	No data	No data
Washington	13	0	13	No data	8.3%	Washington	65	0	65	No data	14.0%
Steelville	0	0	0	No data	No data	Steelville	0	0	0	No data	No data
Owensville	0	0	0	No data	No data	Owensville	0	0	0	No data	No data
New Haven	10	0	10	No data	0.0%	New Haven	33	0	33	No data	0.0%
Rolla	0	0	0	No data	No data	Rolla	0	0	0	No data	No data
Newburg	0	0	0	No data	No data	Newburg	0	0	0	No data	No data
Sullivan	0	0	0	No data	No data	Sullivan	0	0	0	No data	No data
St Francis	0	0	0	No data	No data	St Francis	0	0	0	No data	No data
St Clair	0	0	0	No data	No data	St Clair	0	0	0	No data	No data
Belle	0	0	0	No data	No data	Belle	0	0	0	No data	No data
Cuba	0	0	0	No data	No data	Cuba	0	0	0	No data	No data
St. James	0	0	0	No data	No data	St. James	0	0	0	No data	No data
Linn	0	0	0	No data	No data	Linn	0	0	0	No data	No data
Dual Tech Credit	0	0	0	No data	No data	Dual Tech Credit	0	0	0	No data	No data
Pacific	0	0	0	No data	No data	Pacific	0	0	0	No data	No data
Vienna	0	0	0	No data	No data	Vienna	0	0	0	No data	No data
Total	27	0	27	No data		Total	116	0	116	No data	

3. Locations

3.1. Distance Learning

Headcount

	17/FA	16/FA	+/- DIFF	% DIFF	% PW		17/FA	16/FA	+/- DIFF	% DIFF	% PW
Web Online	764	598	166	27.8%	3.5%	Web Online	3697	2956	741	25.1%	6.2%
Web Hybrid	295	308	-13	-4.2%	0.3%	Web Hybrid	1068	1026	42	4.1%	-0.2%
Web Enhanced	0	1754	-1754	- 100.0 %	No data	Web Enhanced	0	14042	-14043	- 100.0 %	No data
ITV	0	0	0	No data	No data	ΙΤ٧	0	0	0	No data	No data

ITV: Instructional Television.

3.2. Campus Enrollment - With ITV Enrollment Data

Headcount

Credits

Credits

	17/FA	16/FA	+/- DIFF	% DIFF	% PW		17/FA	16/FA	+/- DIFF	% DIFF	% PW
Sullivan	0	10	-10	- 100.0 %	No data	Sullivan	0	69	-69	- 100.0 %	No data
Washington	31	32	-1	-3.1%	0.0%	Washington	324	280	44	15.7%	0.0%
Rolla	363	412	-49	-11.9%	2.3%	Rolla	3081	3640	-559	-15.4%	2.0%
Warrenton	0	0	0	No data	No data	Warrenton	0	0	0	No data	No data
Main Campus	1421	1513	-92	-6.1%	1.9%	Main Campus	14551	15555	-1004	-6.5%	1.7%

3.3. Student Location

Headcount

	Indistrict	Out of District	Out of State	International
17/FA	1147	800	5	7
16/FA	1156	879	3	5
+/- DIFF	-9	-79	2	2
% DIFF	-0.8%	-9.0%	66.7%	40.0%
% PW	1.8%	3.1%	25.0%	0.0%

5. Programs

5.1. Programs

Headcount

	AA	AAT	AFA	AAS	AS	AC	SP	Visiting Student	Non Degree	Unkn
17/FA	1176	37	59	417	88	76	3	22	15	27
16/FA	1287	58	35	462	81	68	2	21	13	15
+/- DIFF	-111	-21	24	-45	7	8	1	1	2	12
% DIFF	-8.6%	-36.2%	68.6%	-9.7%	8.6%	11.8%	50.0%	4.8%	15.4%	80.0%
% PW	1.9%	0.0%	1.7%	1.2%	1.1%	-1.3%	0.0%	10.0%	7.1%	42.1%

Students classed as preadvisement are included in the unknown count.

As a student can be enrolled in more than one program at any time, all active programs are counted for a student.

5.2. Majors

Headcount

	General	Career / Technical	Other
17/FA	1360	496	84
16/FA	1461	532	81
+/- DIFF	-101	-36	3
% DIFF	-6.9%	-6.8%	3.7%
% PW	1.8%	0.8%	21.7%

As a student can be enrolled in more than one program at any time, all active programs are counted for a student.

5.3. Top 10 Programs

Headcount

	17/FA
Associate of Arts	1176
Pre-Engineering	88
Nursing	87
Medical Assistant	51
Business	37
Education	37
Health Information Management	36
Music - Fine Arts	33
EMT- Paramedic	33
Computer Information System	33

6. Student Demographics

6.1. Student Class

Headcount

Credits

	Freshman	Sophomore	Other		Freshman	Sophomore	Other
17/FA	1119	684	163	17/FA	12856	7453	1428
16/FA	1164	718	169	16/FA	13447	7578	1550
+/- DIFF	-45	-34	-6	+/- DIFF	-592	-126	-122
% DIFF	-3.9%	-4.7%	-3.6%	% DIFF	-4.4%	-1.7%	-7.9%
% PW	3.4%	0.9%	1.2%	% PW	3.7%	0.9%	-0.1%

Freshman: Less than 30 accumulated credit hours Sophomore: Between 30 and 69 credit hours inclusively Other: More than 69 accumulated credit hours

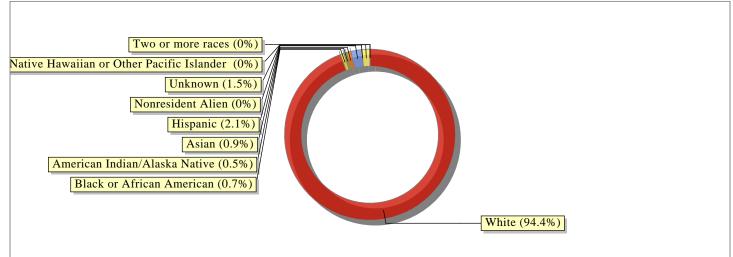
6.2. Race & Ethnicity

Headcount

	17/FA	16/FA	+/- DIFF	% DIFF	% PW
White	1855	1933	-78	-4.0%	2.5%
Black or African American	14	21	-7	-33.3%	0.0%
American Indian/Alaska Native	9	11	-2	-18.2%	0.0%
Asian	17	13	4	30.8%	0.0%
Hispanic	41	41	0	0.0%	0.0%
Two or more races	0	0	0	No data	No data
Native Hawaiian or Other Pacific Islander	0	0	0	No data	No data
Nonresident Alien	0	1	-1	-100.0%	No data
Unknown	30	31	-1	-3.2%	0.0%

Race/Ethnicity are now being reported using new U.S. Department of Education categories

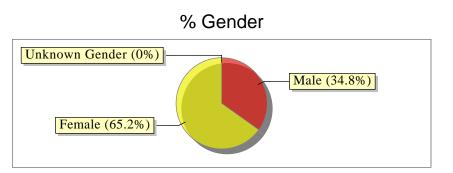
% Ethnicity



6.3. Male and Female

Headcount

	Male	Female	Unknown Gender
17/FA	685	1281	0
16/FA	677	1374	0
+/- DIFF	8	-93	0
% DIFF	1.2%	-6.8%	No data
% PW	2.9%	2.1%	No data

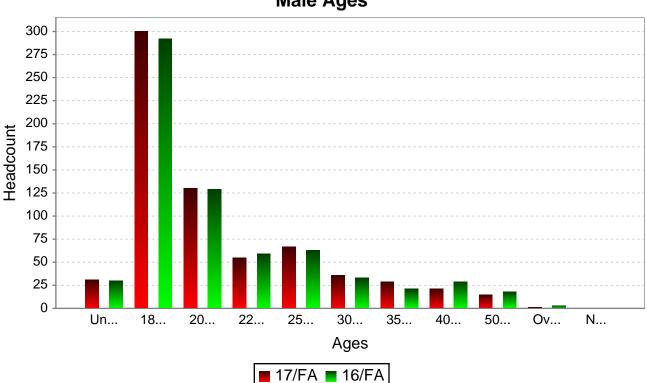


6.4. Male Age Ranges

Headcount

	Under 18	18 - 19	20 - 21	22 - 24	25 - 29	30 - 34	35 - 39	40 - 49	50 - 64	Over 64	Not Known
17/FA	31	300	130	55	67	36	29	21	15	1	0
16/FA	30	292	129	59	63	33	21	29	18	3	0
+/- DIFF	1	8	1	-4	4	3	8	-8	-3	-2	0
% DIFF	3.3%	2.7%	0.8%	-6.8%	6.3%	9.1%	38.1%	-27.6%	-16.7%	-66.7%	No data
% PW	3.3%	2.0%	4.8%	5.8%	1.5%	2.9%	-3.3%	10.5%	0.0%	0.0%	No data

Mean Male Age: 23



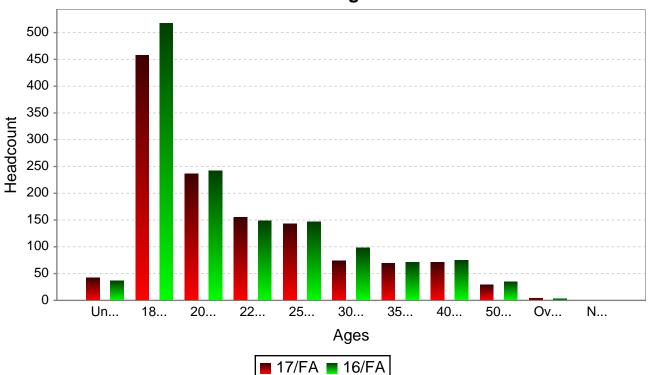
Male Ages

6.5. Female Age Ranges

Female Ages

	Under 18	18 - 19	20 - 21	22 - 24	25 - 29	30 - 34	35 - 39	40 - 49	50 - 64	Over 64	Not Known
17/FA	42	458	236	155	143	74	69	71	29	4	0
16/FA	37	517	242	149	147	98	71	75	35	3	0
+/- DIFF	5	-59	-6	6	-4	-24	-2	-4	-6	1	0
% DIFF	13.5%	-11.4%	-2.5%	4.0%	-2.7%	-24.5%	-2.8%	-5.3%	-17.1%	33.3%	No data
% PW	-10.6%	2.9%	3.1%	2.6%	2.1%	0.0%	1.5%	2.9%	3.6%	0.0%	No data

Mean Female Age: 24



Female Ages

6.6. Student Age Statistics

Mean Student Age: 24

6.7. Senior Citizens

Headcount

	Senior Citizens
17/FA	0
16/FA	0
+/- DIFF	0
% DIFF	No data
% PW	No data