

2020 Summer

Today's date: Mon, 25 Nov 2019
Comparable date: Tue, 16 Apr 2019
Previous week date: Mon, 18 Nov 2019

This report is only concerned with students enrolled in and courses offering college credit for the current data.

Note: this document is for internal use only.

Quick Enrollment Summary



Days to start of term: 189

Contact

Questions and comments may be directed to the ECC IR department at <u>institutionalresearch@eastcentral.edu</u>, or you may call **Bethany Lohden**, Director of Institutional Research, Assessment and Planning, on 6503.



1. Enrollment

1.1. Total Enrollment

Headcount

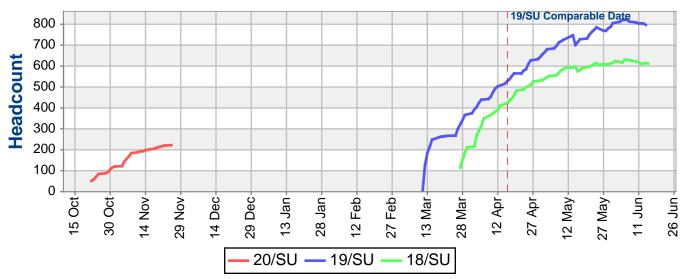
|--|

	Total		Total
20/SU	222	20/SU	1026
19/SU	528	19/SU	2744
+/- DIFF	-306	+/- DIFF	-1718
% DIFF	-58.0%	% DIFF	-62.6%
% PW	7.8%	% PW	7.2%

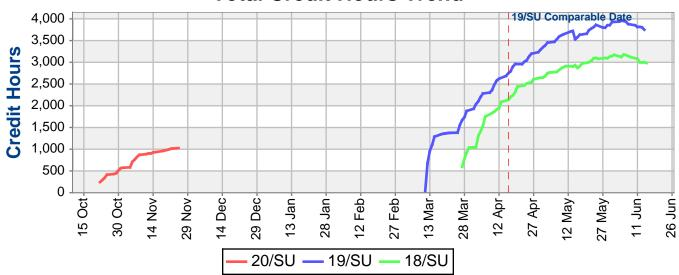
Q. If there are 100 days to go to the start of term and we have enrolled 950 students how do we determine if we are up or down compared to last year?

A. We look to see how many students we enrolled on the 100th day from the start of the same semester last year. This date will be the comparable date. However, if we started enrolling much earlier this semester than last, and a comparable date cannot be

Total Headcount Trend



Total Credit Hours Trend



1.2. FTE

FTE

	FTE
20/SU	171
19/SU	457
+/- DIFF	-286
% DIFF	-62.6%
% PW	7.2%

FTE: (Full-time Equivalency) Calculated by dividing total credit hours by 6.

1.3. Day & Evening

Headcount Credits

	Day	Night	Both		Day	Night	Both
20/SU	64	14	144	20/SU	343	57	626
19/SU	166	37	325	19/SU	927	193	1624
+/- DIFF	-102	-23	-181	+/- DIFF	-584	-136	-998
% DIFF	-61.4%	-62.2%	-55.7%	% DIFF	-63.0%	-70.5%	-61.5%
% PW	3.2%	7.7%	9.9%	% PW	4.6%	5.6%	8.9%

Day: Student's courses all start between anytime A.M. & 4:59 P.M.

Evening: Student's courses all start between 5:00 P.M & 11:59 P.M.

Both: A combination of day, evening and other classes like arranged ones. Also includes web-based learning.

1.4. Enrollment Status

Headcount Credits

	Full Time	Part Time		Full Time	Part Time
20/SU	104	118	20/SU	662	364
19/SU	299	229	19/SU	2005	739
+/- DIFF	-195	-111	+/- DIFF	-1343	-375
% DIFF	-65.2%	-48.5%	% DIFF	-67.0%	-50.7%
% PW	7.2%	8.3%	% PW	7.1%	7.4%

Full-Time: 6 or more hours; Part-Time: Less than 6 hours

1.5. Paid Status

Headcount Credits

	FT Paid	FT Not Paid	PT Paid	PT Not Paid		FT Paid	FT Not Paid	PT Paid	PT Not Paid
20/SU	66	38	32	86	20/SU	416	246	96	268
19/SU	154	145	83	146	19/SU	1028	977	284	455
+/- DIFF	-88	-107	-51	-60	+/- DIFF	-612	-731	-188	-187
% DIFF	-57.1%	-73.8%	-61.4%	-41.1%	% DIFF	-59.5%	-74.8%	-66.2%	-41.1%
% PW	15.8%	-5.0%	14.3%	6.2%	% PW	15.6%	-4.7%	11.6%	5.9%

FT: Full-Time; PT: Part-Time



2. Student Types

2.1. Enrollment by Student Type

Headcount

+/-20/SU 19/SU % PW % DIFF **DIFF** Dual Credit* 0 0 0 No data No data **Dual Tech** 0 0 No data No data Credit* **First Time** 34 -33 -97.1% 0.0% 32 -32 No data Transfer 100.0 215 408 **-47.3% 7.5%** Continuing -193 Returning/R 6 54 -48 -88.9% 20.0% e-Admitted 222 528 -306 -58.0%

Credits

0.000					
	20/SU	19/SU	+/- DIFF	% DIFF	% PW
Dual Credit*	0	0	0	No data	No data
Dual Tech Credit*	0	0	0	No data	No data
First Time	6	201	-196	-97.0%	0.0%
Transfer	0	163	-164	- 100.0 %	No data
Continuing	981	2124	-1143	-53.8%	6.9%
Returning/R e-Admitted	39	255	-216	-84.7%	18.2%
Total	1026	2743	-1717	-62.6%	

^{*}Due to the constraints of the above table (see note below), please refer to Section 2.3 for a true representation of dual credit and dual tech credit data.

Note each student type is mutally exclusive of all others; e.g, a dual credit will only be counted in the dual credit category even though the student may also be taking a dual tech credit course.

First Time: Students enrolling in classes for the first time at ECC.

Transfer: Students transfering for the first time to ECC.

Continuing: Students who were enrolled in the previous Spring term and who have returned to take classes this term. Returning: Former ECC students who were not enrolled in the previous Spring term, but who have enrolled in classes this term.

2.2. First Time Degree Seeking Students

Headcount

	First Time Degree Seekers
20/SU	0
19/SU	12
+/- DIFF	-12
% DIFF	-100.0%
% PW	No data

To be considered a first time degree seeking student a person must meet the following criteria:

- 1. ECC is the first college they have attended since graduating from high school.
- 2. Current term is their first at ECC after high school graduation. However if it is the Fall term and the student attended the college in the summer of that year then they are still considered 'first time'.

3. The student is enrolled in a program that will lead to an award of a certificate or a degree.



2.3. Dual Credit

Headcount

	20/SU	19/SU	+/- DIFF	% DIFF	% PW
Bourbon	0	0	0	No data	No data
Union	0	0	0	No data	No data
Washington	0	0	0	No data	No data
Steelville	0	0	0	No data	No data
Owensville	0	0	0	No data	No data
New Haven	0	0	0	No data	No data
Rolla	0	0	0	No data	No data
Newburg	0	0	0	No data	No data
Sullivan	0	0	0	No data	No data
Borgia	0	0	0	No data	No data
St. Clair	0	0	0	No data	No data
Belle	0	0	0	No data	No data
Cuba	0	0	0	No data	No data
Online	0	0	0	No data	No data
Linn	0	0	0	No data	No data
Dual Tech Credit	0	0	0	No data	No data
Pacific	0	0	0	No data	No data
Vienna	0	0	0	No data	No data
Total	0	0	0	No data	

Credits

	20/SU	19/SU	+/- DIFF	% DIFF	% PW
Bourbon	0	0	0	No data	No data
Union	0	0	0	No data	No data
Washington	0	0	0	No data	No data
Steelville	0	0	0	No data	No data
Owensville	0	0	0	No data	No data
New Haven	0	0	0	No data	No data
Rolla	0	0	0	No data	No data
Newburg	0	0	0	No data	No data
Sullivan	0	0	0	No data	No data
Borgia	0	0	0	No data	No data
St. Clair	0	0	0	No data	No data
Belle	0	0	0	No data	No data
Cuba	0	0	0	No data	No data
Online	0	0	0	No data	No data
Linn	0	0	0	No data	No data
Dual Tech Credit	0	0	0	No data	No data
Pacific	0	0	0	No data	No data
Vienna	0	0	0	No data	No data
Total	0	0	0	No data	



3. Locations

3.1. Distance Learning

Headcount Credits

	20/SU	19/SU	+/- DIFF	% DIFF	% PW		20/SU		+/- DIFF	% DIFF	% PW
Web Online	164	384	-220	-57.3%	9.3%	Web Online	692	1728	-1036	-60.0%	9.5%
Web Hybrid	10	46	-36	-78.3%	0.0%	Web Hybrid	37	151	-114	-75.5%	0.0%
Web Enhanced	0	0	0	No data	No data	Web Enhanced	0	0	0	No data	No data
ITV	0	0	0	No data	No data	ITV	0	0	0	No data	No data

ITV: Instructional Television.

3.2. Campus Enrollment - With ITV Enrollment Data

Headcount Credits

	20/SU	19/SU	+/- DIFF	% DIFF	% PW		20/SU		+/- DIFF	% DIFF	% PW
Sullivan	0	0	0	No data	No data	Sullivan	0	0	0	No data	No data
Washington	0	0	0	No data	No data	Washington	0	0	0	No data	No data
Rolla	28	52	-24	-46.2%	0.0%	Rolla	110	234	-124	-52.8%	0.0%
Warrenton	0	0	0	No data	No data	Warrenton	0	0	0	No data	No data
Main Campus	72	190	-118	-62.1%	4.3%	Main Campus	223	782	-559	-71.4%	4.2%

3.3. Student Location

Headcount

	Indistrict	Out of District	Out of State	International
20/SU	125	96	1	0
19/SU	292	233	3	0
+/- DIFF	-167	-137	-2	0
% DIFF	-57.2%	-58.8%	-66.7%	No data
% PW	8.7%	6.7%	0.0%	No data



5. Programs

5.1. Programs

Headcount

	AA	AAT	AFA	AAS	AS	AC	SP	Visiting Student	Non Degree	Unkn
20/SU	128	21	4	58	3	4	0	3	1	0
19/SU	307	18	7	110	19	24	0	12	3	0
+/- DIFF	-179	3	-3	-52	-16	-20	0	-9	-2	0
% DIFF	-58.3%	16.7%	-42.9%	-47.3%	-84.2%	-83.3%	No data	-75.0%	-66.7%	No data
% PW	7.6%	16.7%	0.0%	5.5%	0.0%	0.0%	No data	0.0%	0.0%	No data

Students classed as preadvisement are included in the unknown count.

As a student can be enrolled in more than one program at any time, all active programs are counted for a student.

5.2. Majors

Headcount

	General	Career / Technical	Other
20/SU	156	62	7
19/SU	351	134	25
+/- DIFF	-195	-72	-18
% DIFF	-55.6%	-53.7%	-72.0%
% PW	8.3%	5.1%	0.0%

As a student can be enrolled in more than one program at any time, all active programs are counted for a student.

5.3. Top 10 Programs

Headcount

	20/SU
Associate of Arts	128
Education	21
Culinary Arts	18
Medical Assistant	10
HVACR	9
Health Information Management	6
Business	5
Pre-Engineering	3
Fine Arts	3
Agriculture	2



6. Student Demographics

6.1. Student Class

Headcount Credits

	Freshman	Sophomore	Other		Freshman	Sophomore	Other
20/SU	160	55	7	20/SU	771	226	29
19/SU	322	180	26	19/SU	1740	891	114
+/- DIFF	-162	-125	-19	+/- DIFF	-968	-665	-84
% DIFF	-50.3%	-69.4%	-73.1%	% DIFF	-55.7%	-74.6%	-74.4%
% PW	6.0%	12.2%	16.7%	% PW	5.9%	9.7%	26.1%

Freshman: Less than 30 accumulated credit hours Sophomore: Between 30 and 69 credit hours inclusively

Other: More than 69 accumulated credit hours

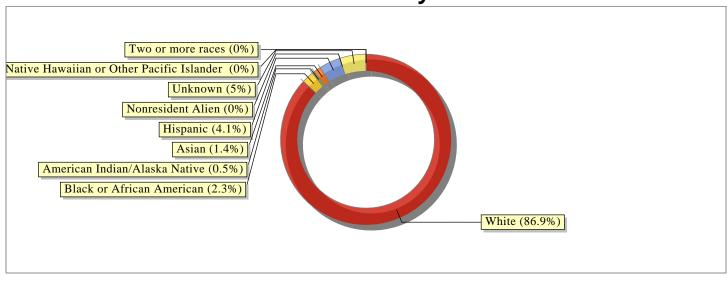
6.2. Race & Ethnicity

Headcount

	20/SU	19/SU	+/- DIFF	% DIFF	% PW
White	193	484	-291	-60.1%	6.0%
Black or African American	5	10	-5	-50.0%	66.7%
American Indian/Alaska Native	1	2	-1	-50.0%	0.0%
Asian	3	7	-4	-57.1%	0.0%
Hispanic	9	14	-5	-35.7%	28.6%
Two or more races	0	0	0	No data	No data
Native Hawaiian or Other Pacific Islander	0	0	0	No data	No data
Nonresident Alien	0	1	-1	-100.0%	No data
Unknown	11	10	1	10.0%	10.0%

Race/Ethnicity are now being reported using new U.S. Department of Education categories

% Ethnicity

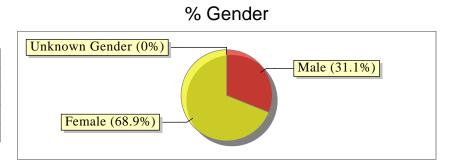




6.3. Male and Female

Headcount

	Male	Female	Unknown Gender
20/SU	69	153	0
19/SU	150	378	0
+/- DIFF	-81	-225	0
% DIFF	-54.0%	-59.5%	No data
% PW	13.1%	5.5%	No data



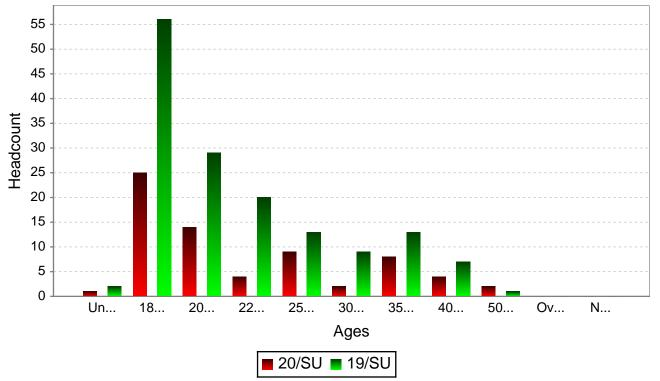
6.4. Male Age Ranges

Headcount

	Under 18	18 - 19	20 - 21	22 - 24	25 - 29	30 - 34	35 - 39	40 - 49	50 - 64	Over 64	Not Known
20/SU	1	25	14	4	9	2	8	4	2	0	0
19/SU	2	56	29	20	13	9	13	7	1	0	0
+/- DIFF	-1	-31	-15	-16	-4	-7	-5	-3	1	0	0
% DIFF	-50.0%	-55.4%	-51.7%	-80.0%	-30.8%	-77.8%	-38.5%	-42.9%	100.0%	No data	No data
% PW	0.0%	19.0%	27.3%	0.0%	0.0%	0.0%	0.0%	0.0%	100.0%	No data	No data

Mean Male Age: 25







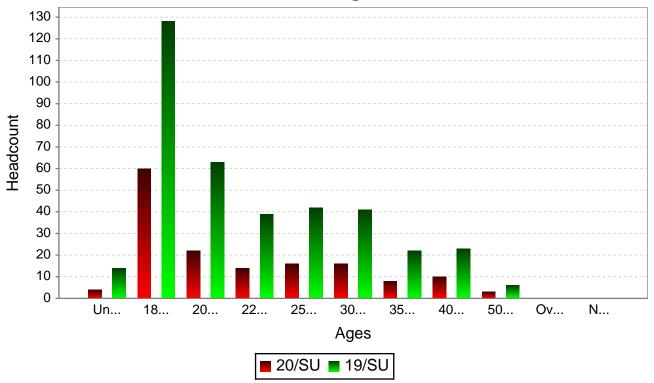
6.5. Female Age Ranges

Female Ages

	Under 18	18 - 19	20 - 21	22 - 24	25 - 29	30 - 34	35 - 39	40 - 49	50 - 64	Over 64	Not Known
20/SU	4	60	22	14	16	16	8	10	3	0	0
19/SU	14	128	63	39	42	41	22	23	6	0	0
+/- DIFF	-10	-68	-41	-25	-26	-25	-14	-13	-3	0	0
% DIFF	-71.4%	-53.1%	-65.1%	-64.1%	-61.9%	-61.0%	-63.6%	-56.5%	-50.0%	No data	No data
% PW	33.3%	5.3%	4.8%	7.7%	14.3%	0.0%	0.0%	0.0%	0.0%	No data	No data

Mean Female Age: 25





6.6. Student Age Statistics

Mean Student Age: 25

6.7. Senior Citizens

Headcount

	Senior Citizens
20/SU	0
19/SU	0
+/- DIFF	0
% DIFF	No data
% PW	No data